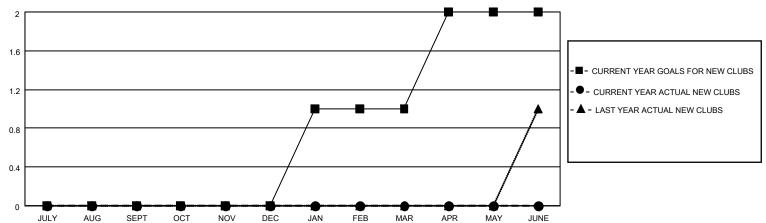
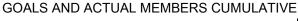
MONTHLY MEMBERSHIP PROGRESS REPORT

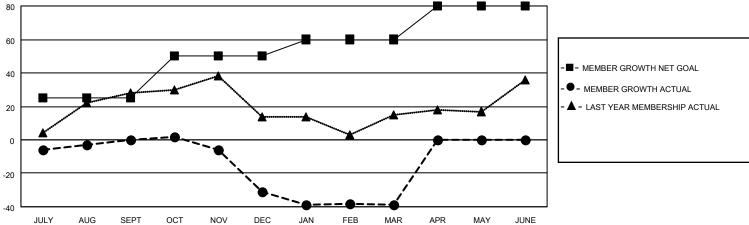
LOCATION CALIFORNIA

District 4 C5

Clubs RESULTS FOR 2022-2023				Members RESULTS FOR 2022-2023			
JULY/AUG/SEPT	0	0	0	JULY/AUG/SEPT	25	33	31
OCT/NOV/DEC	0	0	0	OCT/NOV/DEC	25	19	46
JAN/FEB/MAR	1	0	0	JAN/FEB/MAR	10	42	38
APR/MAY/JUNE	1	0	0	APR/MAY/JUNE	20	0	0







DROPPED CLUBS: 0		26 CLUBS OF 50 ADDED 1 OR MORE NEW MEMBERS	GENDER DISTRIBUTION		
		WORL NEW WEWDERO	MALE	697 (53.78%)	
			FEMALE	599 (46.22%)	
DROPPED MEMBERS			NON BINARY	0 (0.00%)	
			PREFER NOT TO ANSWER	0 (0.00%)	
DECEASED	14			,	
CLUB CANCELLED	0	CLICK HERE FOR CUMULATIVE	TOTAL FAMILY UNIT MEMBERS	409	
OTHER	101	MEMBERSHIP DATA			
TOTAL	115		FAMILY MEMBERS PAYING HA	LF DUES 216	

Results as of: 3/31/2023